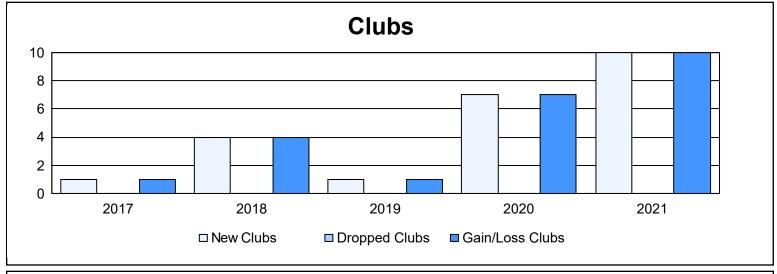
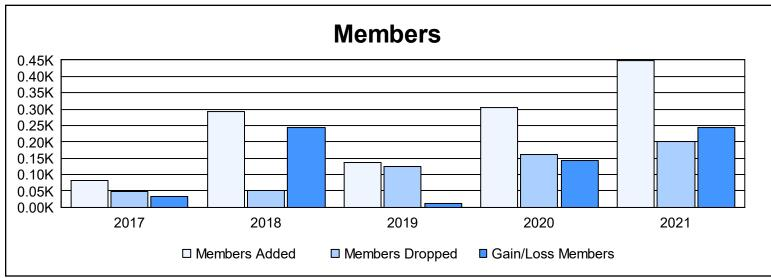
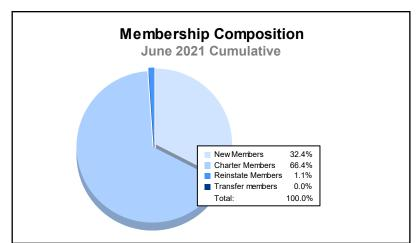
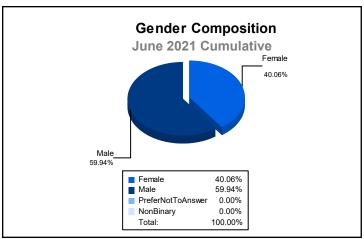
District 418 As of June 2021 Cumulative

Year	New Clubs	Dropped Clubs	Gain/ Loss Clubs	New Members	Charter Members	Reinstate Members	Transfer Members	Total Member Added	Total Members Dropped	Gain/ Loss Members
2016-2017	1	0	1	53	27	1	1	82	49	33
2017-2018	4	0	4	162	129	1	1	293	50	243
2018-2019	1	0	1	68	63	3	4	138	125	13
2019-2020	7	0	7	133	166	3	3	305	161	144
2020-2021	10	0	10	145	297	5	0	447	202	245
Average	5	0	5	112	136	3	2	253	117	136









MBR0065 Page 2 of 2 11/15/2021 2:33:26AM